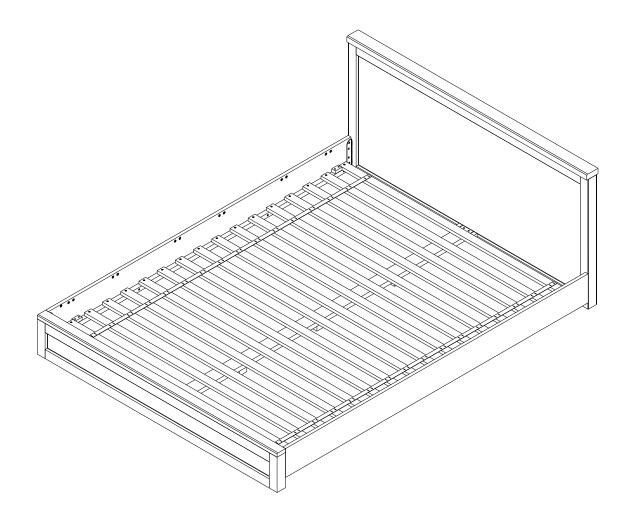


Paramount Collection

Bed Queen

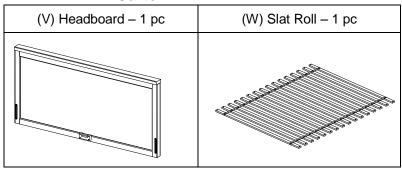


PRE-ASSEMBLY:

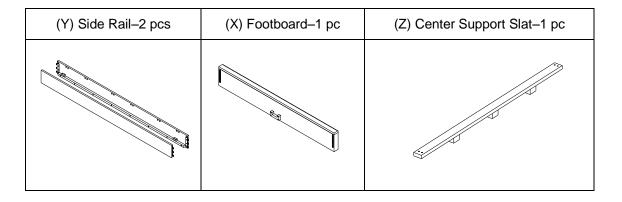
- For your safety and ease, assembly by two adults is recommended.
- Please read all instructions before beginning assembly. The illustrations provided allow for easier assembly when used in conjunction with the assembly instructions.
- Remove all parts and hardware from box and lay out on a carpeted or scratch-free work surface. The shipping box
 provides and ideal work surface. Do not dispose of any contents until assembly is completed to avoid accidentally
 discarding small parts or hardware.
- Use the parts and hardware lists to identify and separate each of the pieces included prior to starting assembly.
- Note: DO not fully tighten the bolts until all parts are in place. Failure to follow these instructions may cause the bolts to misalign during assembly.
- Do not use power drill as it may cause crack.

Parts Included:

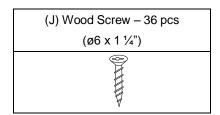
Carton 1:



Carton 2:



Hardware Enclosed: Packed in Carton. 2



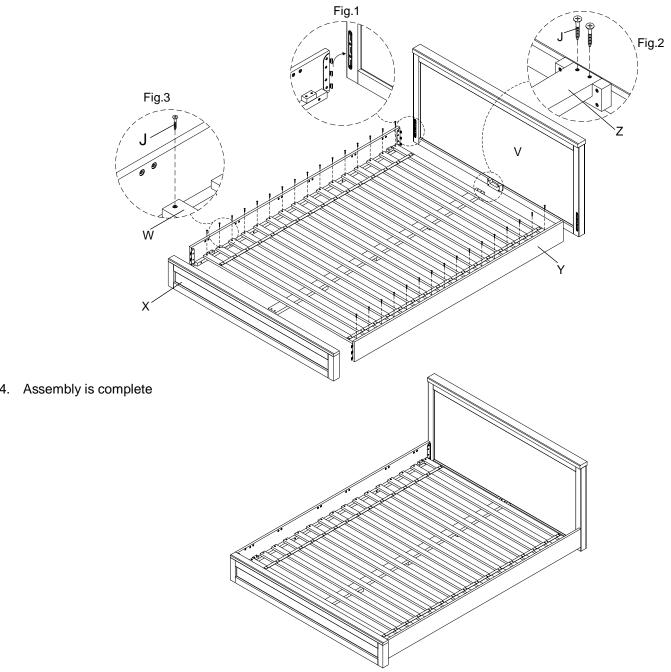
Tools Required:

Phillips head screwdriver (not included)



Assembly Instructions:

- 1.Attach each side rail (Y) to the Footboard (X) and Headboard (V) by inserting the hooks into grooves. Press down to secure. Fig. 1
- 2.Place the Center Support Slat (Z) onto the wood blocks on the Headboard (V) and footboard (X). Secure with 4 wood screws (J). Fig. 2
- 3.Roll out slats (W), strap side-up onto side rails (Y), positioning the two end slats at the ends of the side rails. Using a Phillips head screwdriver to fasten two ends of each slat to side rails with wood screws (J). Fig. 3



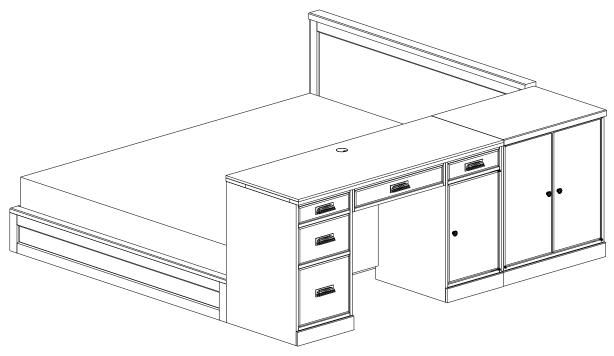
Care Instructions:

- Hardware may loosen over time. Periodically check to make sure all connections are tight. Re-tighten if necessary.
- Dust often using a clean, soft, dry and lint-free cloth.
- To clean, slightly moisten cloth with water. (A damp cloth holds dust and prevents scratching; dry thoroughly).

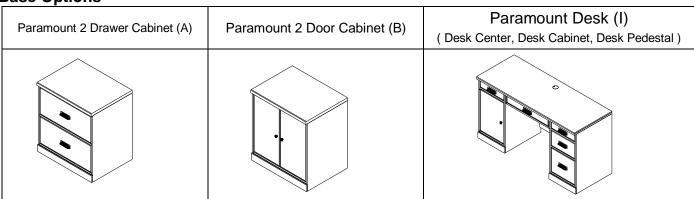


Paramount Collection

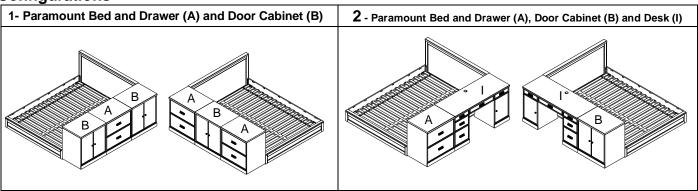
Components and Configurations



Base Options



Configurations



Note:

Paramount Bed, Drawer and Door Cabinets, and Desk are sold separately.